

Supported by

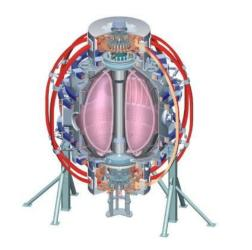


Reproduce medium triangularity Enhanced Pedestal H-mode Discharge

College W&M **Colorado Sch Mines** Columbia U Comp-X **General Atomics** INL Johns Hopkins U LANL LLNL Lodestar MIT **Nova Photonics** New York U Old Dominion U ORNL PPPL PSI **Princeton U** Purdue U SNL Think Tank, Inc. **UC Davis** UC Irvine UCLA UCSD **U** Colorado **U** Maryland **U** Rochester **U** Washington **U Wisconsin**



NSTX Research Forum Princeton NJ 15-18 Mar 2011





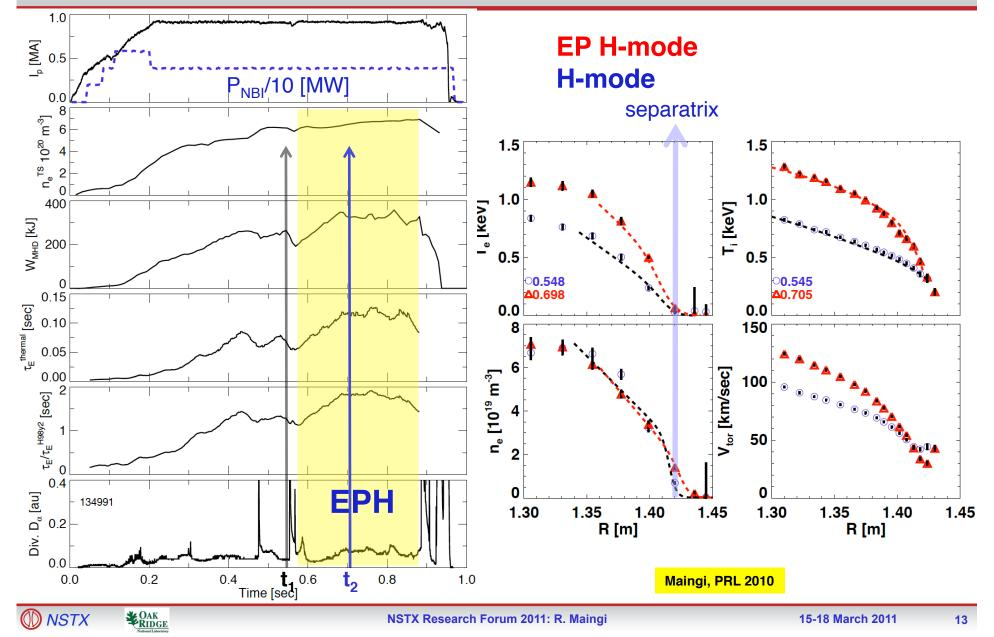
Culham Sci Ctr U St. Andrews York U Chubu U Fukui U Hiroshima U Hyogo U Kyoto U Kyushu U Kyushu Tokai U NIFS Niigata U **U** Tokyo JAEA Hebrew U loffe Inst **RRC Kurchatov Inst** TRINITI **KBSI** KAIST POSTECH ASIPP ENEA, Frascati CEA, Cadarache **IPP, Jülich IPP, Garching** ASCR, Czech Rep **U** Quebec

Goals and Background

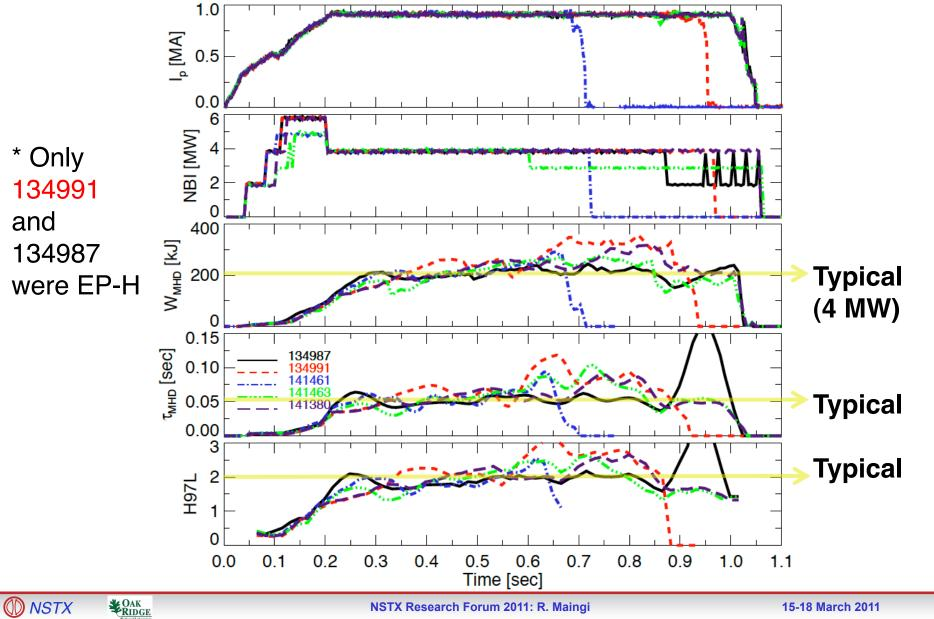
- Goal: reproduce the long pulse EP H-mode, 134991
 - Use beta feedback to extend pulse
 - Document the turbulence characteristics
- The longest duration EP H-mode, 134991, was a medium triangularity discharge with some HFS plus SGI fueling
 - Triggered by ELM; additional ELMs seem to cause transition to H-mode
 - Edge pedestal T_e , T_i increased substantially; no increase in edge n_e
 - Confinement improved: H98 \leq 1.7
 - Large spatial region of high E x B shear, compared with H-mode
 - EP-H lasted for 300 ms in 134991 (~3 τ_E); most EP-H's last $\leq \tau_E$
- Here we propose to reproduce the long pulse EP-H and document
 - A handful of attempts to reproduce 134991 have produced very high confinement discharges, but no EP-H modes during the flat-top
 - * This is an NSTX contribution to FY11 JRT: scenarios with separation of particle and energy transport channels, as compared with H-mode



EPH-mode phase observed for several $\tau_{E_{i}}$ up to ~ 300 msec



Several of these medium δ discharges have high τ_{E} and H-factor



14

Experimental Plan (1 day)

- Reproduce 134991, if possible, and document the profiles
 - May have to vary the lithium amount to optimize for EP H-mode access
 - May have to trigger ELMs to induce EP H-mode
 - May have to optimize SGI fueling for EP H-mode access
- Apply beta feedback to avoid high β_N instabilities
- Do a small I_p and B_t scan to document the operational window
- Measure turbulence characteristics to determine what is responsible for flattening of the density profile

